

HMDW110 Series Humidity and Temperature Transmitters

For High-Accuracy Measurements in HVAC Applications



Features

- Accurate humidity and temperature transmitters for measurements in HVAC and cleanroom applications
- Outdoor transmitter with professional-grade radiation shield
- Proven HUMICAP® 180R sensor for superior long-term stability
- ±2 %RH accuracy
- 3-point traceable calibration (certificate included)
- On-site calibration with HM70
 Hand-Held Meter or PC connection
- Current output (4 ... 20 mA)
- Default output parameters are relative humidity and temperature.
 Dew point temperature, wet bulb temperature, and enthalpy outputs selectable with a PC connection.

Vaisala HUMICAP® Humidity and Temperature Transmitter Series HMDW110 measure relative humidity and temperature in multiple HVAC applications. The series includes transmitters for duct mounting, IP65-classified wall transmitters, and outdoor transmitters with integrated radiation shields.

Proven Vaisala HUMICAP® Performance

The cost-efficient HMDW110 series transmitters are equipped with trusted HUMICAP® 180R sensors. The sensor's superior long-term stability minimizes maintenance needs throughout the transmitter's lifetime. If necessary, the transmitter can be field-calibrated using either an HM70 Hand-Held Humidity and Temperature Meter, or a PC connection.

HMDW110 series instruments are individually adjusted and delivered with a traceable calibration certificate.

Unrivaled Outdoor Humidity Measurements

The integrated radiation shield of the outdoor models HMS110 and HMS112 enables unrivaled measurement performance. It reduces the impact of sunshine on temperature and humidity measurements, and ensures measurement accuracy in outdoor conditions. The most popular control parameters in free cooling – dew point temperature, wet bulb temperature, and enthalpy – are available as output parameters.

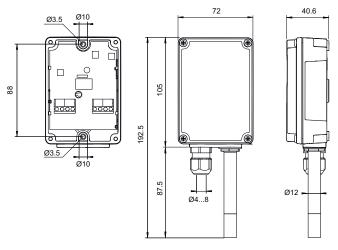
Well-Suited for Cleanroom Monitoring

The HMD110 and HMW110 transmitters can be ordered with a catalytic HUMICAP® sensor HUMICAP® 180V. The catalytic sensor improves stability especially in hydrogen peroxide sterilized environments where repeated condensation is expected. An optional panel display can be added for remote monitoring. Transmitters can be installed into difficult-to-reach locations, while measurement data can be read from a more convenient spot.

Technical Data



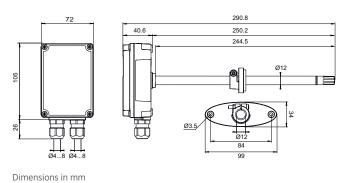
HMW110/112 RH+T transmitters for measurements in wet areas



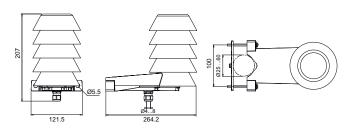
Dimensions in mm



HMD110/112 RH+T transmitters for ducts



HMS110/112 RH+T transmitters for outdoor measurements



Dimensions in mm

Models

Model Number	Туре	Output	Special Features	Ingress Protection
HMW110	Wall-mount, RH+T	2-wire, current output	Configurable model ¹⁾	IP65
HMW112	Wall-mount, RH+T	2-wire, current output		IP65
HMD110	Duct-mount, RH+T	2-wire, current output	Configurable model ¹⁾	IP65
HMD112	Duct-mount, RH+T	2-wire, current output		IP65
HMS110	Outdoor, RH+T	2-wire, current output	Radiation shield, configurable model ¹⁾	IP65
HMS112	Outdoor, RH+T	2-wire, current output	Radiation shield	IP65

Delivered with customer specific output settings, including calculated humidity parameters and special scaling of outputs.

Operating Environment (All Models)

Operating temperature	-40 +60 °C (-40 +140 °F)	
Operating humidity	0 100 %RH	
Maximum wind/flow speed	30 m/s	
Storage temperature	-40 +60 °C (-40 +140 °F)	
Electromagnetic compliance	EN61326-1. Industrial Environment	

Inputs and Outputs

Analog outputs	4 20 mA, loop powered
Loop resistance	0 600 Ω
Supply voltage	20 28VDC at 600 Ω load 10 28VDC at 0 Ω load
Data input for RDP100 Remote	RS-485
Panel Display	Vaisala proprietary protocol

Spare Parts and Accessories

Remote Panel Display	RDP100
Conduit fitting + O-ring (M16x1.5 / NPT1/2 Inch)	210675SP
Conduit fitting + O-ring (M16x1.5 / PG9, RE-MS)	210674SP
Fastening set HMS110	237805
Porous PTFE Filter	DRW239993SP
Membrane Filter	ASM210856SP
Terminal Block, Blue	236620SP
USB cable for PC connection	219690
Connection cable for HM70 hand-held meter	219980SP
HUMICAP® 180R sensor	HUMICAP180R
Catalytic HUMICAP® sensor	HUMICAP180V

Measurement Performance

Relative Humidity	
Measurement range	0 100 %RH
Accuracy at temperature range +10 +30 °C (+50 +86 °F)	
0 90 %RH	±2 %RH
90 100 %RH	±3 %RH
Accuracy at temperature range -20 +10 °C, +30 +60 °C (-4 +50 °F, +86 +140 °F)	
0 90 %RH	±3 %RH
90 100 %RH	±4 %RH
Accuracy at temperature range -4020 °C (-404 °F)	
0 100%RH	±4 %RH
Stability in typical HVAC applications	±0.5 %RH/year
Humidity sensor	Vaisala HUMICAP® 180R
Temperature	
Measurement range	-40 +60 °C (-40 +140 °F)
Accuracy at +20 °C (+68 °F)	±0.2 °C (±0.36 °F)
Temperature dependence	±0.01 °C/°C
Temperature sensor	Pt1000 RTD Class F0.1 IEC 60751
Calculated Parameters	
Measurement range for dew point temperature and wet bulb temperature	-40 +60 °C (-40 +140 °F)
Measurement range for enthalpy	-40 460 kJ/kg (-10 +190 BTU/lb)
Accuracy of the calculated parameters s condition based on the RH and temperat	
Accuracy at 20°C (68°F) and 80%RH:	
Dew point	±0.7 °C (1.2 °F)
Wet bulb temperature	±0.5 °C (0.9 °F)
Enthalpy	±1.6kJ/kg (0.7 BTU/lb)
Factory calibration uncertainty at 20 °C (+68 °F)	±1.5 %RH/±0.2 °C

Mechanical Specifications

Max wire size	1.5 mm2 (AWG 16)
Standard housing color	White (RAL9003)
Housing material	PC + 10%GF (UL-V0 approved)





All rights reserved. Any logos and/or product names are trademarks of Vaisala or its individual partners. Any reproduction, transfer, distribution or storage of information contained in this document is strictly prohibited. All specifications — technical included — are subject to change without notice.